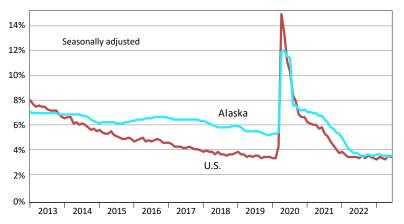
## Unemployment Rates, Alaska and U.S.

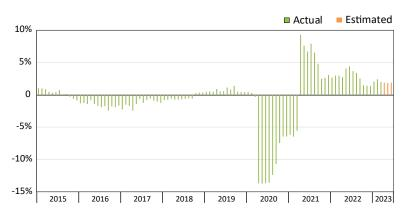
January 2013 to June 2023



Sources: Alaska Department of Labor and Workforce Development, Research and Analysis Section; and U.S. Bureau of Labor Statistics

### **Wage and Salary Employment**

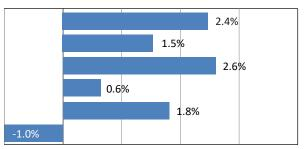
Percent change from same month the previous year



Source: Alaska Department of Labor and Workforce Development, Research and Analysis Section

### **Regional Employment Change**

June 2023 compared to June 2022



Anchorage/ Mat-Su Region Interior Region Southeast Region Gulf Coast Region Northern Region Southwest Region

Regional totals may not sum to statewide total due to rounding and independent estimation methods.

Source: Alaska Department of Labor and Workforce Development, Research and Analysis Section

#### **Area Unemployment Rates**

Not seasonally adjusted1

	Rate		
	6/23 <sup>₽</sup>	5/23	6/22
Anchorage/Mat-Su Region Anchorage, Municipality Matanuska-Susitna Borough	<b>3.9</b> 3.6 4.9	<b>3.3</b> 3.0 4.2	<b>3.9</b> 3.6 4.7
Gulf Coast Region Kenai Peninsula Borough Kodiak Island Borough Chugach Census Area Copper River Census Area	<b>4.3</b> 4.4 4.0 3.4 5.9	3.9 4.0 3.3 3.6 6.9	<b>4.1</b> 4.1 4.1 2.5 6.4
Interior Region Denali Borough Fairbanks North Star Borough Southeast Fairbanks Census Area Yukon-Koyukuk Census Area	<b>4.2</b> 3.1 3.9 5.8 8.9	3.6 3.9 3.3 4.8 8.4	4.0 3.2 3.8 4.8 7.3
Northern Region Nome Census Area North Slope Borough Northwest Arctic Borough	<b>7.9</b> 8.1 5.7 10.0	<b>6.8</b> 6.8 4.9 8.9	<b>7.7</b> 7.6 5.7 9.8
Southeast Region Haines Borough Hoonah-Angoon Census Area Juneau, City and Borough Ketchikan Gateway Borough Petersburg Borough Prince of Wales-Hyder CA Sitka, City and Borough Skagway, Municipality Wrangell, City and Borough Yakutat, City and Borough	3.6 5.1 3.7 3.1 3.5 4.9 6.4 2.9 2.6 4.7 6.3	3.1 5.0 3.9 2.5 3.0 4.3 5.6 2.5 2.7 4.2 4.9	3.5 5.2 3.7 2.9 3.5 5.6 5.3 3.0 2.7 5.2 4.7
Southwest Region Aleutians East Borough Aleutians West Census Area Bethel Census Area Bristol Bay Borough Dillingham Census Area Kusilvak Census Area Lake and Peninsula Borough	7.8 2.0 3.3 10.1 2.8 7.2 18.1 5.7	7.6 3.4 4.4 9.0 3.2 5.7 13.5 5.0	7.2 1.8 3.3 9.6 2.9 6.3 15.5 5.3

P = Preliminary. As more information becomes available, data are revised every month for the previous month and again at the end of every calendar year.

Note: The official definition of unemployment excludes anyone who has not actively attempted to find work in the four-week period up to and including the week that includes the 12th of the reference month.

<sup>1</sup>Unemployment rates that are not seasonally adjusted should not be compared with those that are.

Sources: Alaska Department of Labor and Workforce Development, Research and Analysis Section; and U.S. Bureau of Labor Statistics

# **Employment By Industry, June 2023**

	Average Monthly Employment			Compared to June 2022	
	June 2023*	May 2023*	June 2022	Change	Percent
Total Nonfarm Employment	342,300	329,100	335,900	6,400	1.9%
Total Drivete	204 500	240.000	250 400	5 400	2.00/
Total Private	264,500	249,800	259,400	5,100	2.0%
Mining and Logging	11,500	11,300	11,100	400	3.6%
Oil and Gas	7,400	7,400	7,000	400	5.7%
Construction	18,800	17,300	18,500	300	1.6%
Manufacturing	15,500	10,500	15,400	100	0.6%
Trade, Transportation, and Utilities	68,300	66,400	67,100	1,200	1.8%
Wholesale	6,500	6,400	6,300	200	3.2%
Retail	36,300	35,800	35,700	600	1.7%
Transportation, Warehousing, and Utilities	25,500	24,200	25,100	400	1.6%
Information	4,700	4,700	4,800	-100	-2.1%
Financial Activities	11,000	10,900	11,200	-200	-1.8%
Professional and Business Services	28,900	28,100	28,300	600	2.1%
Education and Health	50,900	51,000	50,300	600	1.2%
Health Care	39,700	39,700	39,100	600	1.5%
Leisure and Hospitality	43,100	38,000	40,900	2,200	5.4%
Other Services	11,800	11,600	11,800	0	0%
Total Government	77,800	79,300	76,500	1,300	1.7%
Federal <sup>1</sup>	16,100	15,800	15,500	600	3.9%
State <sup>2</sup>	22,200	21,800	22,000	200	0.9%
Local <sup>3</sup>	39,500	41,700	39,000	500	1.3%

Source: Alaska Department of Labor and Workforce Development, Research and Analysis Section

<sup>\*</sup>Estimate
¹Excludes uniformed military
²Includes the University of Alaska
³Includes public schools and tribal government