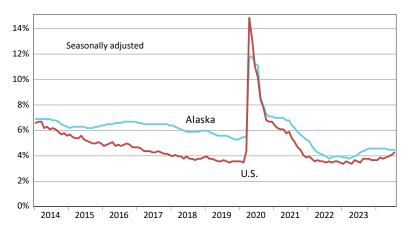
# Unemployment Rates, Alaska and U.S.

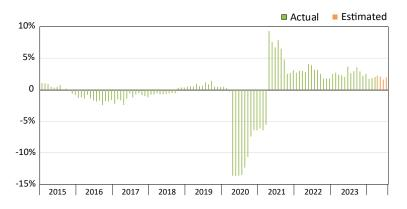
January 2014 to July 2024



Sources: Alaska Department of Labor and Workforce Development, Research and Analysis Section; and U.S. Bureau of Labor Statistics

#### Wage and Salary Employment

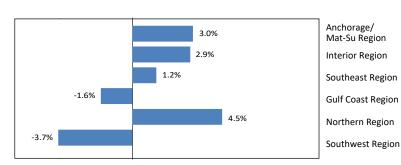
Percent change from same month the previous year



Source: Alaska Department of Labor and Workforce Development, Research and Analysis Section

## **Regional Employment Change**

July 2024 compared to July 2023



Regional totals may not sum to statewide total due to rounding and independent estimation methods.

Source: Alaska Department of Labor and Workforce Development, Research and Analysis Section

### **Area Unemployment Rates**

Not seasonally adjusted1

	Rate			
	<b>7/24</b> <sup>₽</sup>	6/24	7/23	
Anchorage/Mat-Su Region	<b>4.0</b> 3.7 5.0	<b>4.5</b>	<b>3.5</b>	
Anchorage, Municipality		4.2	3.2	
Matanuska-Susitna Borough		5.5	4.4	
Gulf Coast Region Kenai Peninsula Borough Kodiak Island Borough Chugach Census Area Copper River Census Area	<b>4.3</b> 4.5 3.6 3.5 4.7	<b>5.0</b> 5.0 5.0 4.4 5.8	3.6 3.9 2.9 2.5 4.4	
Interior Region Denali Borough Fairbanks North Star Borough Southeast Fairbanks Census Area Yukon-Koyukuk Census Area	4.2 2.6 4.0 5.5 8.1	<b>4.7</b> 2.8 4.4 6.2 8.8	3.6 2.4 3.4 4.7 7.9	
Northern Region	<b>8.7</b>	8.9	<b>7.3</b> 8.0 4.9 8.9	
Nome Census Area	9.5	9.4		
North Slope Borough	5.7	6.5		
Northwest Arctic Borough	10.8	10.6		
Southeast Region Haines Borough Hoonah-Angoon Census Area Juneau, City and Borough Ketchikan Gateway Borough Petersburg Borough Prince of Wales-Hyder CA Sitka, City and Borough Skagway, Municipality Wrangell, City and Borough Yakutat, City and Borough	3.5	4.0	3.1	
	4.7	5.8	4.0	
	3.0	3.6	3.2	
	3.0	3.6	2.7	
	3.3	3.8	2.9	
	3.7	4.4	3.8	
	7.3	7.6	6.3	
	2.9	3.3	2.4	
	2.3	2.8	2.1	
	5.2	5.9	4.0	
	5.7	6.0	5.7	
Southwest Region Aleutians East Borough Aleutians West Census Area Bethel Census Area Bristol Bay Borough Dillingham Census Area Kusilvak Census Area Lake and Peninsula Borough	8.0	8.9	6.4	
	1.8	2.3	1.3	
	3.0	4.4	2.1	
	12.1	11.9	10.1	
	1.5	2.5	1.0	
	6.8	8.5	5.5	
	22.7	20.4	18.9	
	4.9	6.8	3.9	

P = Preliminary. As more information becomes available, data are revised every month for the previous month and again at the end of every calendar year.

Note: The official definition of unemployment excludes anyone who has not actively attempted to find work in the four-week period up to and including the week that includes the 12th of the reference month.

<sup>1</sup>Unemployment rates that are not seasonally adjusted should not be compared with those that are.

Sources: Alaska Department of Labor and Workforce Development, Research and Analysis Section; and U.S. Bureau of Labor Statistics

# **Employment By Industry, July 2024**

	Average Monthly Employment			Compared to July 2023	
	July 2024*	June 2024*	July 2023	Change	Percent
Total Nonfarm Employment	357,800	352,000	350,900	6,900	2.0%
Total Private	283,700	275,300	277,800	5,900	2.1%
Mining and Logging Oil and Gas Construction Manufacturing Trade, Transportation and Utilities Wholesale	12,700 8,100 22,700 21,000 70,700 6,500	12,700 8,000 21,500 16,500 70,100 6,500	12,100 7,600 19,800 22,700 69,600 6,500	600 500 2,900 -1,700 1,100	5.0% 6.6% 14.6% -7.5% 1.6%
Retail Transportation, Warehousing and Utilities Information Financial Activities Professional and Business Services Education and Health Health Care Leisure and Hospitality Other Services	36,600 27,600 4,400 11,000 30,800 53,500 42,300 44,000 12,900	36,400 27,200 4,400 11,000 30,400 53,100 41,800 43,000 12,600	36,600 26,500 4,600 11,100 29,900 51,700 40,600 43,900 12,400	0 1,100 -200 -100 900 1,800 1,700 100 500	0% 4.2% -4.3% -0.9% 3.0% 3.5% 4.2% 0.2% 4.0%
Total Government Federal <sup>1</sup> State <sup>2</sup> Local <sup>3</sup>	<b>74,100</b> 16,400 22,600 35,100	<b>76,700</b> 16,300 22,800 37,600	<b>73,100</b> 15,700 22,400 35,000	<b>1,000</b> 700 200 100	1.4% 4.5% 0.9% 0.3%

Source: Alaska Department of Labor and Workforce Development, Research and Analysis Section

<sup>\*</sup>Estimate

¹Excludes uniformed military

²Includes the University of Alaska

³Includes public schools and tribal government